

HAF2017(L), HAF2017(S)

Silicon N Channel Power MOS FET Power Switching

REJ03G0234-0200Z (Previous ADE-208-1637 (Z)) Rev.2.00 Apr.13.2004

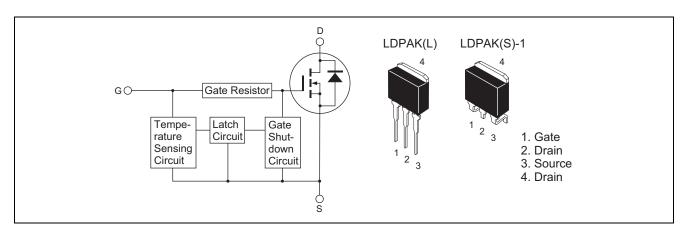
Descriptions

This FET has the over temperature shutdown capability sensing the junction temperature. This FET has the built-in over temperature shutdown circuit in the gate area. And this circuit operation to shutdown the gate voltage in case of high junction temperature like applying over power consumption, over current etc..

Features

- Logic level operation (4 to 6 V Gate drive)
- High endurance capability against to the short circuit
- Built-in the over temperature shutdown circuit
- Latch type shutdown operation (Need 0 voltage recovery)

Outline



Absolute Maximum Ratings

 $(Ta = 25^{\circ}C)$

Item	Symbol	Rating	Unit	
Drain to source voltage	V_{DSS}	60	V	
Gate to source voltage	V_{GSS}	16	V	
Gate to source voltage	V_{GSS}	-2.5	V	
Drain current	I _D	20	Α	
Drain peak current	I _D (pulse) Note1	40	Α	
Body-drain diode reverse drain current	I _{DR}	20	Α	
Channel dissipation	Pch ^{Note2}	50	W	
Channel temperature	Tch	150	°C	
Storage temperature	Tstg	-55 to +150	°C	

Notes: 1. PW \leq 10 μ s, duty cycle \leq 1%

2. Value at Tch = 25°C

Typical Operation Characteristics

 $(Ta = 25^{\circ}C)$

Item	Symbol	Min	Тур	Max	Unit	Test Conditions
Input voltage	V_{IH}	3.5	_	_	V	
Input voltage	V_{IL}	_	_	1.2	V	
Input current (Gate non shut down)	I _{IH1}	_	_	100	μA	$Vi = 8V, V_{DS} = 0$
Input current (Gate non shut down)	I _{IH2}	_	_	50	μA	Vi = 3.5V, V _{DS} =0
Input current (Gate non shut down)	I _{IL}	_	_	1	μA	Vi = 1.2V, V _{DS} =0
Input current (Gate shut down)	I _{IH(sd)1}	_	0.8	_	mA	$Vi = 8V, V_{DS} = 0$
Input current (Gate shut down)	I _{IH(sd)2}	_	0.35	_	mA	Vi = 3.5V, V _{DS} =0
Shutdown temperature	Tsd	_	175	_	°C	Channel temperature
Gate operation voltage	V _{OP}	3.5	_	12	V	

Electrical Characteristics

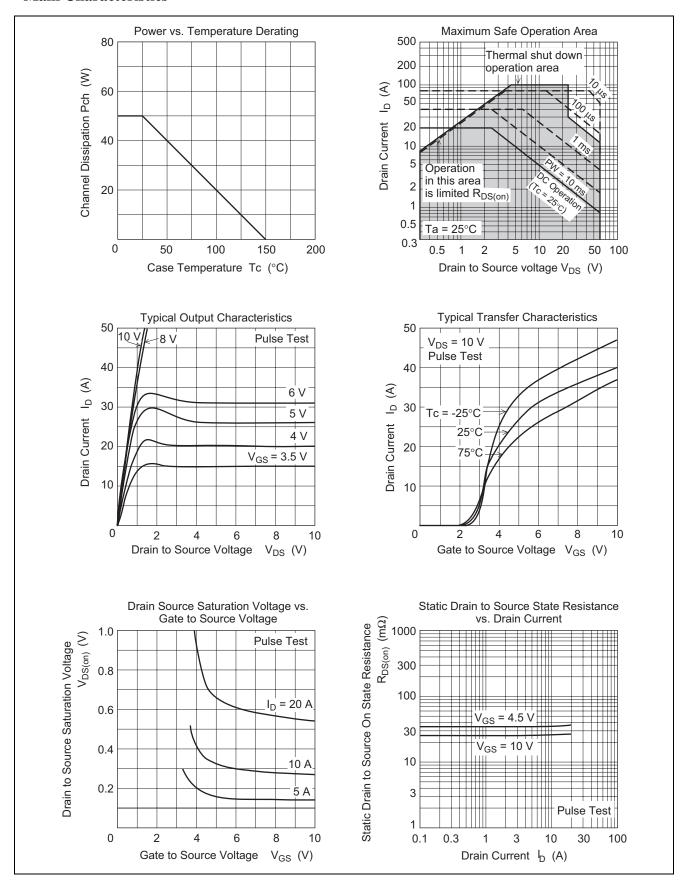
 $(Ta = 25^{\circ}C)$

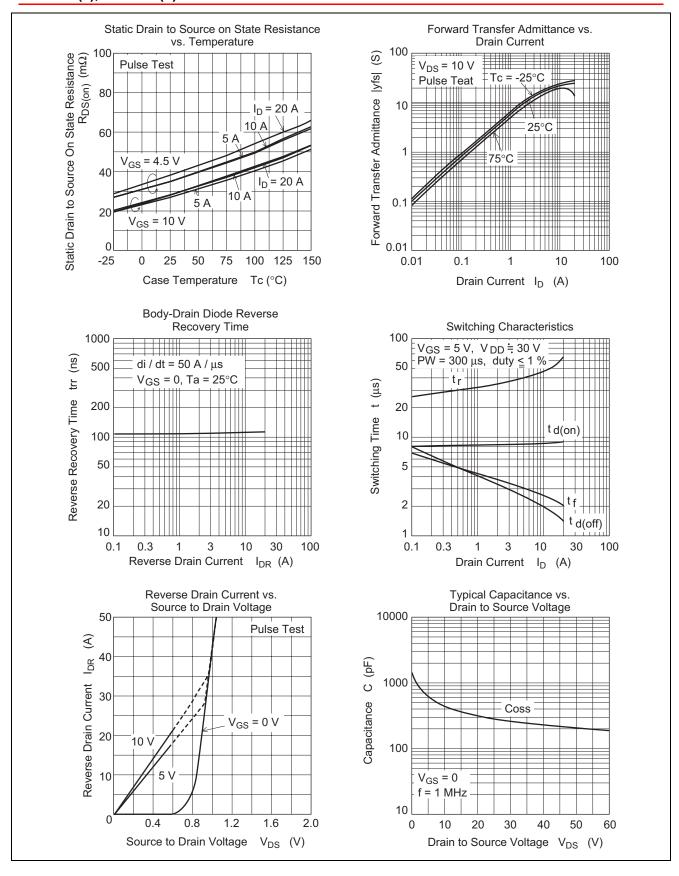
Item	Symbol	Min	Тур	Max	Unit	Test conditions
Darin current	I _{D1}	1	_	_	Α	$V_{GS} = 3.5 \text{ V}, V_{DS} = 2 \text{ V}$
Darin current	I _{D2}	_	_	10	mA	$V_{GS} = 1.2 \text{ V}, V_{DS} = 2 \text{ V}$
Drain to source breakdown voltage	$V_{(BR)DSS}$	60	_	_	V	$I_D = 10 \text{ mA}, V_{GS} = 0$
Gate to source breakdown	$V_{(BR)GSS}$	16	_	_	V	$I_G = 800 \ \mu A, \ V_{DS} = 0$
voltage	$V_{(BR)GSS}$	-2.5	_	_	V	$I_G = -100 \ \mu A, \ V_{DS} = 0$
Gate to source leak current	I _{GSS1}	_	_	100	μΑ	$V_{GS} = 8 \text{ V}, V_{DS} = 0$
	I_{GSS2}	_	_	50	μΑ	$V_{GS} = 3.5 \text{ V}, V_{DS} = 0$
	I _{GSS3}	_	_	1	μΑ	$V_{GS} = 1.2 \text{ V}, V_{DS} = 0$
	I _{GSS4}	_	_	-100	μΑ	$V_{GS} = -2.4 \text{ V}, V_{DS} = 0$
Input current (shut down)	I _{GS(OP)1}	_	8.0	_	mA	$V_{GS} = 8 \text{ V}, V_{DS} = 0$
	I _{GS(OP)2}	_	0.35	_	mA	$V_{GS} = 3.5 \text{ V}, V_{DS} = 0$
Zero gate voltage drain current	I_{DSS}	_	_	10	μΑ	$V_{DS} = 60 \text{ V}, V_{GS} = 0$
Gate to source cutoff voltage	$V_{GS(off)}$	1.4	_	2.6	V	$V_{DS} = 10 \text{ V}, I_{D} = 1 \text{ mA}$
Forward transfer admittance	y _{fs}	6	21	_	S	I _D =10 A, V _{DS} =10 V ^{Note3}
Static drain to source on state	R _{DS(on)}	_	35	53	mΩ	$I_D = 10 \text{ A}, V_{GS} = 4.5 \text{ V}^{\text{Note3}}$
resistance	R _{DS(on)}	_	27	43	mΩ	$I_D = 10 \text{ A}, V_{GS} = 10 \text{ V}^{\text{Note3}}$
Output capacitance	Coss	_	460		pF	$V_{DS} = 10 \text{ V}, V_{GS} = 0, f = 1 \text{ MHz}$
Turn-on delay time	td(on)	_	8.7		μs	V_{GS} = 5 V, I_{D} = 10 A, R_{L} = 3 Ω
Rise time	tr	_	44.6	_	μs	
Turn-off delay time	td(off)	_	2	_	μs	
Fall time	tf	_	2.6	_	μs	
Body-drain diode forward voltage	V_{DF}	_	0.9	_	V	$I_F = 20A, V_{GS} = 0$
Body-drain diode reverse recovery	trr	_	120	_	ns	$I_F = 20 \text{ A}, V_{GS} = 0,$
time						$diF/dt = 50 A/\mu s$
Over load shut down operation	t _{os1}	_	0.97	_	ms	$V_{GS} = 5 \text{ V}, V_{DD} = 16 \text{ V}$
time ^{Note4}	t _{os2}	_	0.57	_	ms	$V_{GS} = 5 \text{ V}, V_{DD} = 24 \text{ V}$

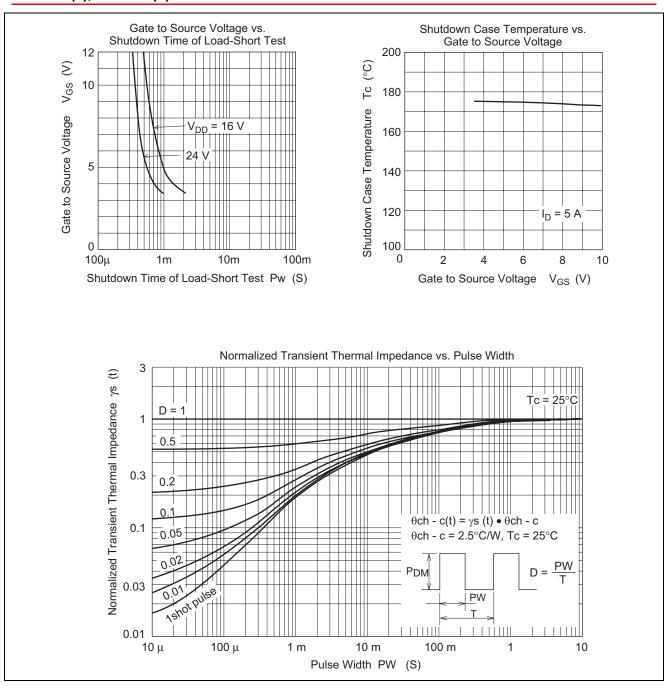
Notes: 3. Pulse test

^{4.} Include the time shift based on increasing of channel temperature when operate under over load condition.

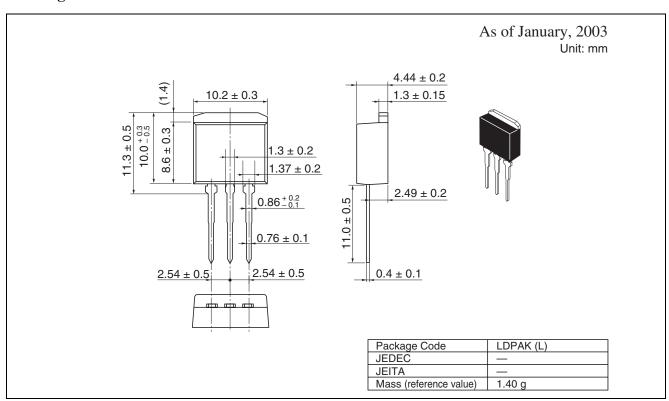
Main Characteristics

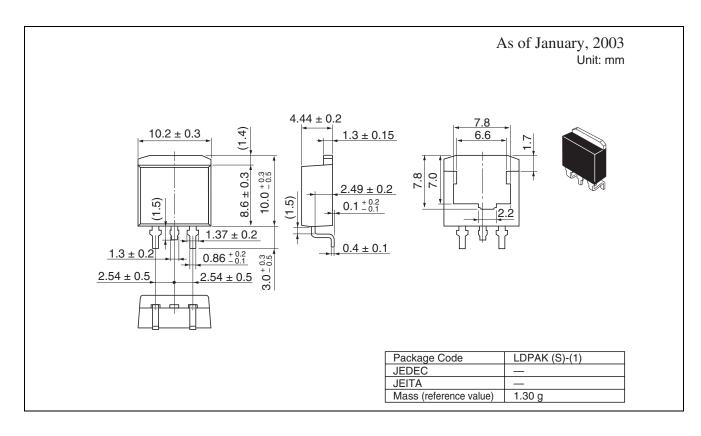






Package Dimensions





HAF2017(L), HAF2017(S)

Ordering Information

Part Name	Quantity	Shipping Container
HAF2017-90L	Max: 50 pcs/ sack	Sack
HAF2017-90S	Max: 50 pcs/ sack	Sack
HAF2017-90STL	1000 pcs/ Reel	Embossed tape
HAF2017-90STR	1000 pcs/ Reel	Embossed tape

Note: For some grades, production may be terminated. Please contact the Renesas sales office to check the state of production before ordering the product.

Renesas Technology Corp. Sales Strategic Planning Div. Nippon Bldg., 2-6-2, Ohte-machi, Chiyoda-ku, Tokyo 100-0004, Japan

Keep safety first in your circuit designs!

1. Renesas Technology Corp. puts the maximum effort into making semiconductor products better and more reliable, but there is always the possibility that trouble may occur with them. Trouble with semiconductors may lead to personal injury, fire or property damage.

Remember to give due consideration to safety when making your circuit designs, with appropriate measures such as (i) placement of substitutive, auxiliary circuits, (ii) use of nonflammable material or (iii) prevention against any malfunction or mishap.

Notes regarding these materials

1. These materials are intended as a reference to assist our customers in the selection of the Renesas Technology Corp. product best suited to the customer's application; they do not convey any license under any intellectual property rights, or any other rights, belonging to Renesas Technology Corp. or a third party.

2. Renesas Technology Corp. assumes no responsibility for any damage, or infringement of any third-party's rights, originating in the use of any product data, diagrams, charts, programs, algorithms, or circuit application examples contained in these materials, including product data, diagrams, charts, programs and algorithms represents information on products at the time of publication of these materials, and are subject to change by Renesas Technology Corp. without notice due to product improvements or other reasons. It is therefore recommended that customers contact Renesas Technology Corp. or an authorized Renesas Technology Corp. product distributor for the latest product information before purchasing a product listed herein.

The information described here may contain technical inaccuracies or typographical errors.

Renesas Technology Corp. assumes no responsibility for any damage, liability, or other loss rising from these inaccuracies or errors.

Please also pay attention to information published by Renesas Technology Corp. by various means, including the Renesas Technology Corp. Semiconductor home page (http://www.renesas.com).

4. When using any or all of the information contained in these materials, including product data, diagrams, charts, programs, and algorithms, please be sure to evaluate all information as a total system before making a final decision on the applicability of the information and products. Renesas Technology Corp. assumes no responsibility for any damage, liability or other loss resulting from the information contained herein.

5. Renesas Technology Corp. semiconductors are not designed or manufactured for use in a device or system tha

- use.
 6. The prior written approval of Renesas Technology Corp. is necessary to reprint or reproduce in whole or in part these materials.
 7. If these products or technologies are subject to the Japanese export control restrictions, they must be exported under a license from the Japanese government and cannot be imported into a country other than the approved destination.

 Any diversion or reexport contrary to the export control laws and regulations of Japan and/or the country of destination is prohibited.

 8. Please contact Renesas Technology Corp. for further details on these materials or the products contained therein.



RENESAS SALES OFFICES

http://www.renesas.com

Renesas Technology America, Inc.

450 Holger Way, San Jose, CA 95134-1368, U.S.A Tel: <1> (408) 382-7500 Fax: <1> (408) 382-7501

Renesas Technology Europe Limited.

Dukes Meadow, Millboard Road, Bourne End, Buckinghamshire, SL8 5FH, United Kingdom Tel: <44> (1628) 585 100, Fax: <44> (1628) 585 900

Renesas Technology Europe GmbHDornacher Str. 3, D-85622 Feldkirchen, Germany
Tel: <49> (89) 380 70 0, Fax: <49> (89) 929 30 11

Renesas Technology Hong Kong Ltd. 7/F., North Tower, World Finance Centre, Harbour City, Canton Road, Hong Kong Tel: <852> 2265-6688, Fax: <852> 2375-6836

Renesas Technology Taiwan Co., Ltd. FL 10, #99, Fu-Hsing N. Rd., Taipei, Taiwan Tel: <886> (2) 2715-2888, Fax: <886> (2) 2713-2999

Renesas Technology (Shanghai) Co., Ltd. 26/F., Ruijin Building, No.205 Maoming Road (S), Shanghai 200020, China Tel: <86> (21) 6472-1001, Fax: <86> (21) 6415-2952

Renesas Technology Singapore Pte. Ltd.
1, Harbour Front Avenue, #06-10, Keppel Bay Tower, Singapore 098632 Tel: <65> 6213-0200, Fax: <65> 6278-8001